

Report Title:	Council Performance Update (Q2 2021/22)
Report Author(s):	Philippa Fisher (Head of Customer Service & Transformation)
Purpose of Report:	To provide an update on progress during Quarter 2 of the 2021/22 Financial Year towards achieving the priorities of the Oadby and Wigston Borough Council's Strategic Objectives as agreed in 2021. The report combines updates on key service delivery achievements coupled with the Council's key performance indications in a single report.
Report Summary:	There are 96 Key Performance Indicators for our Corporate Plan Objectives. These are categorised by each objective and service delivery arm. Each target has been graded using the Red/Amber/Green status ranking system. There are two other ranks, a "blue" ranking and this is for indicators where work has yet to begin and a "white" ranking system where it is outside the control of the Council for delivery, and therefore cannot be ranked. Out of the 96 indicators, 86 were due for reporting as at the end of Quarter Two the 96, 69 were green status, 16 were amber status, and 1 was red status. This equates to 80% Green, 19% Amber and 1% Red status. Although we are starting to move into the recovery phase of the pandemic there are some areas where the Council is taking a cautious approach and continue to display responsibility to our residents on any potential risks and therefore some impact on reporting KPI's and the ability to deliver is recorded.
Recommendation(s):	That the performance of the Council against its Corporate Objectives in delivering services be noted.
Senior Leadership, Head of Service, Manager, Officer and Other Contact(s):	Philippa Fisher (Head of Customer Service & Transformation) (0116) 257 2677 philippa.fisher@oadby-wigston.gov.uk Anne Court (Chief Executive Officer) anne.court1@oadby-wigston.gov.uk
Corporate Objectives:	Building, Protecting and Empowering Communities (CO1) Providing Excellent Services (CO3)
Vision and Values:	"A Stronger Borough Together" (Vision) Accountability (V1) Innovation (V4)
Report Implications:-	
Legal:	There are no implications arising from this report.
Financial:	There are no implications directly arising from this report.

Corporate Risk Management:	Reputation Damage (CR4) Organisational / Transformational Change (CR8)				
Equalities and Equalities Assessment (EA):	There are no implications arising from this report. EA not applicable				
Human Rights:	There are no implications arising from this report.				
Health and Safety:	There are no implications arising from this report.				
Statutory Officers' Comm	nents:-				
Head of Paid Service:	The report is satisfactory.				
Chief Finance Officer:	The report is satisfactory.				
Monitoring Officer:	The report is satisfactory.				
Consultees:	None.				
Background Papers:	Corporate Plan 2019 -2024				
Appendices:	Appendix 1 - Housing Capital Programme Quarter 2 Update Appendix 2 - Lightbulb Reports Appendix 3 – Customer Service Centre Statistical Analysis				

1. Introduction

- 1.1. As part of the Council's ongoing development to performance management and reporting, 2021/22 sees the next stage in how we measure and report Council performance (alongside the standard finance and statutory reporting framework).
- 1.2. The Council has produced 96 new Key Performance Measures for 2021/22, and these measures relate to each of the Council's three new Corporate Objectives as part of the Council's new five-year Corporate Plan (2019-2024).
- 1.3. These measures are "outcome" based measures, meaning that they identify key deliverables for the authority that actively work towards meeting the Corporate Objectives, and will allow for greater accountability and transparency. This will mean that the public, Members and Officers can clearly see how the Council is performing against its objectives, and if it isn't, then why it isn't.
- 1.4. The narrative from each service highlights the key activities, issues and outcomes that they have been working on, delivered or encountered during the last quarter and these directly correlate to achieving the Council's Corporate Plan.
- 1.5. The Community and Wellbeing Services have now been absorbed between services areas of Law and Democracy and Customer Service and Transformation. In addition, new for 2021/22 are KPI's which relate to HR and sit within the SLT service area.

2. Corporate Performance

2.1 The following report provides analysis and statistics on the performance of the indicators used to monitor our progress against the Council's new Corporate Objectives.

- 2.2 There are three main objectives, with these being:
 - Building, Protecting and Empowering Communities
 - Growing the Borough Economically
 - Providing Excellent Services
- 2.3 There are 96 Key Performance Indicators for our Corporate Plan Objectives. These are categorised by each objective and service delivery arm. Each target has been graded using the Red/Amber/Green status ranking system.

There is also a "blue" ranking and this is for indicators where work has yet to begin, and therefore cannot be ranked. Finally, there is a "white" rating where the indicator cannot be met due to circumstances outside of the Council's control. The scoring system has been applied using the following definitions:

- **Green** Target fully achieved or is currently on track to achieve target
- Amber Indicator is in danger of falling behind target
- **Red** Indicator is off target or has been completed behind the deadline target.
- 2.4 Out of the 96 indicators, 86 were due for reporting as at the end of the financial year. Although we start to recover from pandemic there are some areas where the Council is taking a cautious approach and continue to display responsibility to our residents on any potential risks and therefore some impact on reporting KPI's and the ability to deliver is recorded. and the ability to deliver and these have fallen into the white and blue categories.

Of the 86:

- 69 were green status
- **16** were amber status
- 1 was red status

This equates to 80% Green, 19% Amber and 1% Red status. In 2021/22 new KPI's have been compiled and approved. The following table identifies the Council's performance, by objective and service delivery section.

In comparison the first quarter of 2020/21 completed the year with percentages as follows 75% Green, 20% Amber and 5% Red.

Performance Chart One – Corporate and by Objective

	Gre	en	Am	ber	Red			
Quarter Two 2021/22	Number of Indicators	Percentage	Number of Indicators	Percentage	Number of Indicators	Percentage		
Overall Performance								
All Targets Due	69	80 %	16	19%	1	1%		
Corporate Priority								
Building, Protecting and Empowering								
Communities	24	75%	8	25%	0	0%		
Growing the Borough Economically	14	88%	2	12%	0	0%		
Providing Excellent Services	31	82%	6	16%	1	2%		

Performance Chart Two – By Department

	Green		Amber		Red	
Quarter Two 2021/22	Number of Indicators	Percentage	Number of Indicators	Percentage	Number of Indicators	Percentage
Overall Performance	Indicators		indicators		Indicators	
All Targets Due	69	80%	16	19%	1	1%
Department						
Built Environment	24	80%	6	20%	0	0%
Customer Service & Transformation	15	94%	1	6%	0	0%
Finance & Resources	7	64%	3	27%	1	9%
Law & Democracy	22	79%	6	21%	0	0%
SLT	1	100%	0	0%	0	0%

3.0 **Built Environment Update**

3.1. 2020-21 Housing Capital Programme

48 Properties have had improvements works completed during the summer programme with each month on the second quarter seeing significant increased customer satisfaction (July 85% August 92% September 95%) – overall a 91% satisfaction rate for the quarter.

We have implemented a number of initiatives including better communications with our tenants, clear expectations placed on our contractors in respect of customer service delivery and a process by which a tenant is able to raise any queries or issues, which will be managed and responded to within a short period of time.

We are scaling back our operations during the autumn and winter period to enable us to maintain high levels of customer satisfaction and to ensure the resources are available to complete works within expected timescales.

We have paused our boiler replacement programme in order to allow a stock condition survey review to take place. The rationale behind this is to understand how best we can meet our commitment to the green agenda and install renewable energy heating systems, whilst taking advantage of Government funding opportunities.

We will still replace, with a gas boiler, any existing boilers that fall out of compliance or that are beyond economical repair should the need arise.

The financial summary covering quarter 2 of the HRA Capital Programme in provided in Appendix One.

3.2. Housing Options and Homelessness

The housing options team is reviewing and developing new processes and procedures in order to deliver a more robust and pro-active Homelessness Prevention service. The team has primarily focused on managing households at the point of becoming homeless. This has resulted in a relatively high number of households being placed in temporary accommodation. At the end of quarter two the number of households in temporary accommodation was 29. In the same period we succeeded in 38 homelessness preventions.

Over the next quarter the team will attempt to stem the use of temporary accommodation with pro-active work being undertaken relating to:

• Early intervention – those at risk are identified and services provided to prevent problems escalating

- Pre-crisis intervention advice services, mediation or negotiation with landlords to avoid the imminent loss of a home
- Preventing recurring homelessness supporting tenancy sustainment services and other support services

This will help to reduce the reliance on using temporary accommodation.

3.3. Gas Safety

Gas safety is at 100% compliancy. We continue to adapt and change our processes to ensure our management of gas servicing remains at 100% over the course of the year.

3.4. Lightbulb

This information was not available at the time of preparing the report due to a technical difficulty suffered by Lightbulb. An update will be provided at the meeting.

3.5. Void Calculations

From April 2021 the team has been set the challenge to achieve an average void time of 25 days. As explained by the housing Manager at the last meeting of the Committee, the team realise that they have work to do to improve turnaround times and we are having to change our processes and procedures in the key areas such as advertising properties, lettings and void property repair work. We are seeing levels of improvement but there is more work to do. Crucially all the members of the housing team are working in a coordinated and focused way to deliver on this service.

In terms of improvements, if the same definition of average void time was applied to the previous year (2020/21) an average void time for the year would have been 90 days (79 properties total void days 7,113). The team have made significant improvements to achieve the quarter two cumulative average void time of 40.66 days. There is a long way to go to achieve 25 days void time, but the team are motivated and invested in the target and they continue to develop their service and processes in order to achieve the average void time target.

3.6. Cleaning

The cleaning team has made some significant ground in their engagement of their customers. The team are leading the way in terms of the community clean events and there are a number of other initiatives the team are keen to deliver throughout quarter three which we will report on an ongoing basis through the Members Bulletin.

Also in the coming months, we are looking to expand the service we provide through the addition of two Caretakers, This will enable us to expand our offer to our tenants and build a pro-active and responsive service which will focus on keeping our estates clean and tidy

3.7. Exception Reporting – Built Environment

In order to highlight potential areas for improvement, this section details the targets that have been given a "Red" or "Amber" Status for the Built Environment.

Target	Benchmark	Frequency	Target Quarter	Responsible Staff	Conporate Objective 🔽	Sub-Objective	Service	September 2021 Commentary	September Forecast
We will collaborate in order to promote national schemes to place young people in employment	Logi	Miestone		Adrian Thorpe	Growing the Borough Economically	Attracting people and business to the Borough	Built Environment	The Council is supporting the Kickstart Programme, this will be done with new Economic Regeneration Manager due to commence in November.	Amber
Submit planning application for new health fadiity in South Wigston by March 2022.	Local	Milestone		A dri an Thorpe	Growing the Borough Economically	Delivering Development of the Town Centres	Built Environment	Comments on revised feasibility study submitted to consultants. Currently await their response which have been delayed. Meeting with CCG due to be held in November when the new Economic Regeneration Manager commences.	Amber
Launch a businezz, inward investment and visitor e conomy microsite by September 2022 and partidpate in countywide business support programmes to promote opportunities in the Borough's Town Centres and new employment	Logi	Miestone		Adrian Thorpe	Growing the Borough Economically	Attracting people and business to the Borough	Built Environment	This work will progress when the new Economic Regeneration Manager commences in November	Amber
Policies to have been updated and develope dby September 2021 with implementation to begin in January 2022 following a period of consultation and approval.	Local	Key Milestone		Chris Eyre	Building, Protecting and Empowering Communities	Delivering High Quality and Healthy Lifestyles in Communities	Built Environment	Recruitment commenced for position of Strategy and Perfomance Officer. New postholder due to commence in January 2022.	Amber
90% oftenants satisfied with the work carried out	Local	Monthly	Monthly	Chris Eyre	Providing Excellent Services	Excellence for our Customers	Built Environment	48 Tenants were sent customer satisfaction surveys during the 2nd quarter of this number 32 said they were satisfied with the service that was provided. Resulting in 66% of tenants satisfied with the service. We don't believe this to be a true reflection of the services being delivered and we have reviewed our methodology for captruing and cell ecting data for repairs carried out. Some slight modifications to the questions have been made to the questionnaire (questions have been mude to the questionnaire (questions have been mude to the questionnaire (questions have been process inplace where Tenants views are sought within in short period of time of the job being completed. We are confident that improvement to customer satisfaction will be captured in these changes	Amber
Re-lettime is 25 days or less	Local	Monthly	Monthly	Chris Eyre	Providing Excellent Services	Excellence for our Customers	Built Environment	40.65(5) The cumulative average void time to half year end is 40.13 days (with 26 properties being empty for a total number of 1,067 days). As previously reported the void time is calcualted as the number of days from tenancy end date to new tenanoy start date. We are refiniing our processes to ennocurage more efficient working procedures and pradicestargeting reducing the number of void days across the housing service	Amber

4.0. Finance Update

4.1. Benefits

The Benefits team is responsible for the administration of Housing Benefit and Council Tax Support as well as facilitating the implementation of Universal Credit which will ultimately replace Housing Benefit for most working age claimants.

In response to the government Test and Trace App, the government introduced a Test and Trace payment scheme, consisting of a one-off payment of £500 paid under the main and a discretionary scheme. This is administered within the Benefits team and pays those who have lost income/earning or meet qualifying criteria and have been asked to self-isolate or is a guardian of a child who has to self-isolate. The Test and Trace Administration Officer left the Authority at the end of the six month contract as the scheme was due to end. There are currently 160 applications outstanding and 320 payments have been made totalling \pounds 161k.

4.2. Revenues

The Revenues team is responsible for administering and collecting \pounds 34.6m of Council Tax and \pounds 11.2m of National Non Domestic Rates which it does on behalf of Leicestershire County Council, the Leicestershire Police Service, the Combined Fire and Rescue Service, Central Government as well as Oadby and Wigston Borough Council.

Revenues team has experienced staff shortages and with current systems and processes causing delays in clearing a back log of work. The backlog was ring fenced, targeted and cleared. Revenues team work processing time is within 14 days, with priority work including death notifications processed within 5 days.

Performance is measured through a comprehensive series of indicators which are reported to the appropriate management team Collection rates and arrears levels are also reported as part of the Council's Key Performance Indicators.

The Business Grants team have completed grant payments in response to Covid-19.

BEIS requests for Business Grant Reconciliations and Data Collection is being undertaken by the grant team with the Finance Team.

The Additional Restrictions Grant discretionary (fund of \pounds 1.6m) the grant team have paid the discretionary grant to 427 businesses totalling \pounds 994,063.84, spending. There are no current applications outstanding. The next application process is still to be decided.

4.3. Collection Rates

Collection rates for Council Tax and Business Rates are both below target for the financial year 2021/22.

The gap between the "target collected" and "actual collected" has increased over time.

Restrictions in recovery action following the Covid pandemic has significantly contributed to the amount individuals and businesses can afford.

Although all recovery functions have now resumed for Council Tax since June 2021, the delay in court permitting cases to be heard has meant a cap was applied to the number of cases being presented.

For Business Rates, all businesses that come under the retail, hospitality and leisure sector were awarded a 100% relief from April to June 2021.

From July 2021 a revised bill seen a reduction of the relief from 100% to 66% causing an increase in a charge following the adjustment. This will also contribute to the gap in target and actual collection.

All recovery functions have now resumed for Business Rates since August 2021. This has further delayed recovery action where this would normally be taken sooner to ensure collection targets were being achieved.

A review of both Council Tax and Business Rates accounts is being undertaken by the Recovery team to promptly action accounts and increase collection rates.

Percentage of Debit Collected	July	August	Sept
(Cumulative)	%	%	%
Council Tax			
Actual Collection Rate	38.11%	47.19%	56.31%
Target Rate	38.71%	47.95%	57.31%
Actual Collection Rate 2020/21	37.47%	46.30%	55.38%

National Non Domestic Rates (NNDR)			
Actual Collection Rate	26.37%	34.69%	44.93%
Target Rate	38.05%	46.83%	55.92%
Actual Collection Rate 2020/21	28.80%	35.72%	43.90%

4.4. **Property Statistics**

	July	August	Sept
No of Council Tax properties	23,676	23,698	23,709
No of Council Tax Direct Debits	17,970	18,039	17,996
No of Single Person Discounts	7,481	7,508	7,505
No of Businesses	1432	1431	1425
No of Businesses in receipt of Small Business Rates Relief	671	671	663

4.5. Exception Report - Finance

In order to highlight potential areas for improvement, this section details the targets that have been given a "Red" or "Amber" Status for the Revenues and Benefits.

Reference		Target	Benchmark			Responsible Staff	Corporate Objective	Sub-Objective	Service	September 2021 Commentary	September Forecast
PES 15	Average time taken to process Housing Benefit and Council Tax support daims	15 Davis		Monthly/Quarterly/ Annually	Quarter Four	Jon Owst/John Cramp	Providing Excellent Services	Excellence for our Customers	Finance and Resources	1752 days based on 62 new claims processed. This includes UC claims where the LA are reliant on DWP processing times.	amber
PES 17	Post COVID achieving or exceeding Council tax collection rate target	97.50%		Monthly/Quarterly/ Annually		Comie Campbell	Providing Excellent Services	Excellence for our Customers	Finance and Resources	56.31%, 1% short of target 57.31%. Recovery action has recommenced but there is still a backlog. Current systems and processes are causing delay in clearing backlog.	Amber
PES 18	Post COVID achieving or exceeding NNDR Collection Rate target	98.50%		Monthly/Quarterly/ Annually		Jon Owst/Rita Patel	Providing Excellent Services	Excellence for our Customers	Finance and Resources	44.93%, 10.99% short of target 55.92%. Formal recovery recommenced and laying formal complaint at court.	Red
PES 42	Achieve an unqualified opinion on the statement of accounts by external auditors	Achieve unqualified opnions on the Statement of Accounts	Local	Milestone		Rashpal Sohal	Providing Excellent Services	Improving how we work	Finance and Resources	The 2020/21 Accounts audit will start in October 2021 which is past the original statutory 30 September 2021 deadline.	Amber

5.0. **Customer Service & Transformation Update**

5.1 **Customer Service Statistics**

At the last Service Delivery Committee 7 September 2021, Members requested further information and a breakdown of statistical data. This is attached in Appendix 3.

5.2 Call Volumes

Quarter 2	July	Aug	Sept
Number of calls	6359	5386	5820
Number of calls answered	5039	4702	5226
Percentage answered	79%	87%	89%

5.3. Customer Service Excellence Award

Progress towards our second year's accreditation is going well. The assessment day has been set for 14 December 2021. This will focus on 57 assessment criterion. Assessors will review our partial compliances, compliances and our 4 compliance plus areas.

The work within the Customer Service Excellence Award also drives our ongoing improvement throughout the Council towards reviewing and improving all our services areas from a customer service perspective

We have also commenced a new initiative of appointing Customer Service Champions within each department. This team meets on a monthly basis, led by the Customer Service Improvement Manager purely focusing on how we deliver and can improve our customer service, driving forwards our culture of putting the customer first.

5.3. Complaints

Month	Total Number of Complaint s received	Number of complaints triaged & resolved by CS Team	Number of complaints that reached early resolution	Number of complaints ending up at Stage 1	% of complai nts Resolve d at Triage or Early Resoluti on	Number of complaints Stage 2
July	31	12	5	14	55%	0
Aug	25	14	6	5	80%	0
Sept	22	16	3	3	86%	1

5.4. Customer Satisfaction Surveys

Monthly Customer Satisfaction Surveys are carried out across the Council. These are conducted via various mediums:

- Telephone
- E Mail
- On-line

Customers are asked to score our Customer Service Team performance out of ten in relation to each factor. Our overall customer satisfaction target is 93% for 2021.

Customer Service Centre

Quarter 2	Waiting time	Customer Service skills	Knowledge of advisor	Treated fairly as a valued		Quality of service
-				customer		
Jul	85%	97%	98%	97%	97%	96%
Aug	92%	98%	98%	97%	97%	97%

Sep	92%	99%	99%	99%	99%	99%

Other Service Area

Quarter2	Number of Responses	Very satisfied	Satisfied	Not Satisfied	Percentage Satisfied/Very satisfied
Jul	17	16	1	0	100%
Aug	17	15	2	0	100%
Sep	24	24	0	0	100%

5.5. Refuse, Recycling and Garden Waste

Refuse and Recycling

The charts and figures show over the last quarter shows that the refuse and recycling tonnages have largely remained the same. The refuse tonnages show that there was a 6% reduction in July this was offset during August 2021.

In 2021 for the last quarter there was an overall 8% reduction in the collection of green Waste.



5.6. Full Review of Refuse, Recycling and Garden Waste

Corporate Key Performance Indicator - 'Providing Excellent Service' 40 relates to 'Delivering a financially viable Refuse and Recycling Service'.

To deliver on this Key Performance Indicator, the Council is now undertaking an in-depth review of the Council's, recycling and garden waste services. This will be extensive and cover all facets of the service area and actually expands on the original KPI.

A progress report was delivered to Policy, Finance and Development Committee on 16 November 2021, which includes a policy for Household Waste and Recycling. Further updates will be delivered as the waste review progresses.

5.7. Exception Reporting of Customer Service and Transformation

In order to highlight potential areas for improvement, this section details the targets that have been given a 'Red' or 'Amber' status for Customer Service and Transformation.

Rel	erence	Measure/Activity	Target	Benchmark	Frequency	Target Quarter		Corporate Objective	Sub-Objective	Service	September 2021 Commentary	September Forecast
PES		Produce post COVID19 communication recovery plan	Estabilish opportunities to deliver priori 5 sed cohort group communications which add value to residents and businesses	Local	Milestone		Philippe Fisher	Providing Excellent Services	Excellence for our Customers	Customer Service and Transformation	Draft was presented to SLT in October one month late. However, components and actions agreed. Due to be shared with the leader for further comments.	Amber

6.0. Law and Democracy Update

6.1 Corporate Assets

Car parks:

The statutory consultation for the new Parking Order closed on 24 October although this was extended to 29 October to accommodate a request from Leicestershire Police.

Orders have been placed for the pay and display machines and contracts signed with the permit issuing company and the pay by phone option. Signage is currently being worked and minor alterations to car parks to accommodate the new scheme are in hand.

Community centres:

Community centres re-opened to existing hirers from 16 August 2021. Not all groups have yet returned although most intend to do so. There are a few groups that had intended to re-start by now but have been delayed due to the need to self-isolate or where a leader has contracted covid and therefore cannot meet. As this situation settles down then new regular hire enquiries will be welcome so long as they can be accommodated without increased cleaning costs.

A condition survey of Coombe Park Pavilion has been drawn up and some minor repairs are being carried out to the building ahead of the signing of a community lease with Oadby Owls Football Club.

Capital work to replace the boiler at Uplands Park Pavilion is complete and quotes have been invited for the flooring repairs to the changing rooms.

Play Areas:

The Assistant Corporate Asset Manager has taken over routine maintenance and repairs to play areas; the goal mouth at Hayes Park has been repaired, new pendulum seats have been ordered for Blaby Road Park, and parts ordered for the spinner at Coombe Park. Two items of outdoor gym equipment one at Willow Park and the other at Blaby Road Park) are awaiting an engineer as they have seized up.

Litterbin grant:

The Assistant Corporate Asset Manager has also taken on responsibility for the Litterbin Grant and is obtaining quotes for new bins in line with the grant requirements.

Cemeteries:

Work is on-going to streamline cemetery admin processes and reduce cheque payments. During the quarter cemetery staff have dealt with 18 burials, 35 interment of ashes and 9 scatters.

6.2 Environmental Health and Licensing

Business support continues particularly with risk assessments and advice for businesses as part of our roadmap for recovery following the pandemic.

A grant of \pounds 1,793 was successfully bid for and obtained from the Food Standards Agency to triage all our new 96 food businesses established since the first lockdown. The work was required to ensure all new businesses could be programmed into our routine inspection schedule on the basis of risk. Our inspections have commenced according to our Food Service Delivery Plan and are on track with support being provided to ensure this can continue pending the recruitment to the vacant Environmental Health Officer post.

Advice is being given for the safe use of Council owned buildings/assets and for those Committee meetings where public attendance is anticipated. Work continues with our Health Improvement Team to promote the importance and uptake of vaccines with our hard to reach communities. We support our work in communities to promote active travel.

The Licensing Team are progressing all applications and have reintroduced competency tests for taxi drivers. Key work areas have been – working with our external auditors after implementation of the new licensing system, commenced preparatory work for the future implementation of HMRC requirements for driver's post 4 April 2022, arranging an Operators meeting for the New Year, carried out a comprehensive review of all our fees and charges and collecting annual fees. Key Officer training has been completed on the Animal Welfare Act to ensure we can license such establishments ourselves and accommodate all the legal changes.

6.3 Electoral and Democratic Services

Following the purchase of an enhanced AV system and tripod, a number of Committees during Quarter 2 were successfully convened as hybrid meetings, enabling Members that were unable to physically attend in person to still put questions and contribute to debates. It is understood that the Association of Democratic Services Officers (ADSO) and Lawyers in Local Government (LLG) will imminently be writing to the new Secretary of State at the rebranded Department of Levelling Up, Housing and Communities, in the light of the rising level of Covid infections, to call for a reinstatement of remote meetings for local government. Members will be kept informed of any developments in this area.

The Constitution Working Group met during Quarter 2 to consider the LGA Model Code of Conduct for local authorities, as part of the bi-annual review of the Council's Constitution (PES 34). A report containing the option for Members to either formally adopt the revised Model Code of Conduct, or to retain the existing Code, will be presented to Full Council in December. Electoral Services are in the process of completing this year's annual household canvass, ahead of republication of the revised register of electors on Wednesday 1 December 2021. Properties that were required to respond who have not yet done so are receiving personal contact from our Visiting Officers, and the team are liaising with the Responsible Officers from the University of Leicester and all of the Borough's care homes to ensure that these residents are provided with the support they need in order to participate in the democratic process. The first round of consultation on the 2023 Parliamentary Boundary Review proposals has now closed; the responses are in the process of being considered and a further round of consultation will commence in early 2022. The Elections Bill, which contains a number of proposed legislative changes to the administration and conduct of elections, has recently passed the House of Commons Committee Stage and we continue to await further details regarding what resources will be made available to the Electoral Registration Officer and Returning Officer in order to implement the reforms.

6.4 Community and Wellbeing

Community Safety

The Community Safety Partnership's members have been provided with a draft 2021-22 Delivery Plan for review, and adoption, at its October meeting. This plan fully sets out funding allocations against Tactical Actions which support the Partnership's 2021-24 Strategic Plan, and its objectives therein. Once adopted a copy of the Delivery Plan will be submitted to the Office of the Police and Crime Commissioner for reference and monitoring purposes.

Partners have continued their own work, and multi-agency approaches, through Q1-Q2 2021-22 in the absence of a Delivery Plan, caused by unavoidable disruption resulting from May's PCC elections. The Partnership has been kept informed of this work, and is satisfied that the individual work of Partners has continued to support the strategic objectives of the partnership despite a Delivery Plan being presented for adoption in Q3.

Young People / Youth Provision

Development of a Youth Engagement Strategy for the Council continues, with new tools for interrogating Census 2011 data resulting in a more in-depth Community Profile as part of the work. The Community Profile has highlighted three Wards within the Borough where it will be recommended newly commissioned, or refocussed, youth provision will either be located, or receive additional promotion and resources.

These Wards were identified through datasets covering poverty, anti-social behaviour, post-16 qualifications, and population by age. The Wards that have been identified as priority areas are Oadby St Peters, Wigston Fields, and South Wigston. These priority areas, especially Oadby St Peters, have previously been overlooked by agencies who have focussed on 'Settlement Area' level data, where neighbouring Wards have masked concerns.

Sport and Physical Activity Programmes

Community Champions

Group walks re-started in August since the postponement in 2020. These walks offer residents to be physically active, promoting activity in their local area. A new programme offering vulnerable residents a 1-2-1 walking offer also commenced in September, enabling those who are mentally or physically vulnerable a tailored and supportive environment to be active.

A range of local and national health, sport and physical activity initiatives and campaigns have been promoted, including Better Health, Undefeatable, and Active Together. Total reach across the platforms was 11,119. The Community Health & Wellbeing newsletter continues to be distributed monthly, with a monthly audience of 1480.

First Contact Plus referrals received from the period July- September is 26. These referrals offer health and physical activity support and signposting, which the average response time decreased from 7 to 5 days.

Health programmes including supporting with a Covid-19 Vaccination Pop up site at North Warwickshire and South Leicestershire College allowed 571 people to receive the vaccine to increase take up in South Wigston.

The Community Health Champion programme has continued to engage with targeted audiences, including those with long term health conditions, BAME and low socio-economic groups. The programmes disseminates health information to targeted communities through the volunteers, which are representative of the Borough.

The first Community Champion training session commenced, upskilling the volunteers on local and national information. The programme has allowed engagement with key audiences such as the Anand Hindu group, Christian faith groups and families from low socio-economic backgrounds to understand their barriers, beliefs and enables to health and physical activity. Six engagement days commenced for residents of the Borough, in Wigston, South Wigston and Oadby, providing health and wellbeing advice, signposting and Covid-19 information. A Health and Wellbeing survey has been disseminated to residents in the Borough, to understand health and wellbeing needs, this will provide insight for 2021 action plan.

6.5 Leisure Contract Services

Based on the leisure centres operating for the whole quarter and with some community based restrictions still in place which meant that numbers were restricted in some activities and other activities were not brought back at all.

We must report that the continued growth in user numbers coming into and through the summer quarters has been very pleasing to see. There has been a marked improvement in consumer confidence and as such, that member numbers are increasing and that attendances are also going up month on month since reopening.

Description	Jul	Aug	Sep	Total
Swimming	21,920	24,508	23,137	69,565
Gym/Fitness Classes	26,807	21,743	24,237	72,787
Sports/Activities	7,626	7,995	5,850	21,471
Activity Total	56,353	54,246	53,244	163,823
Spectators	9,460	9,827	10.528	29,815
Events	96	60	60	216
Education	70	90	0	160
Grand Total	65,979	64,223	63,812	194,014

Membership	Jul	Aug	Sep	Ave
Gym	4,610	4,765	4,844	4,740
Swim Lessons	2,215	2,380	2,545	2,380
Total	6,825	7,145	7,389	7,120

In general we would expect to see July and August higher than September due to the Schools Holiday effect.

Membership Numbers:

Membership	Jul	Aug	Sep
Parklands Fitness	3,103	3,206	3,239

Wigston Fitness	1,507	1,559	1,605
Total Fitness	4,610	4,765	4,844
Parklands Swim Lessons	1,239	1,331	1,427
Wigston Swim Lessons	976	1,049	1,118
Total Swim Lessons	2,215	2,380	2,545
Total- Combined	6,825	7,145	7,389

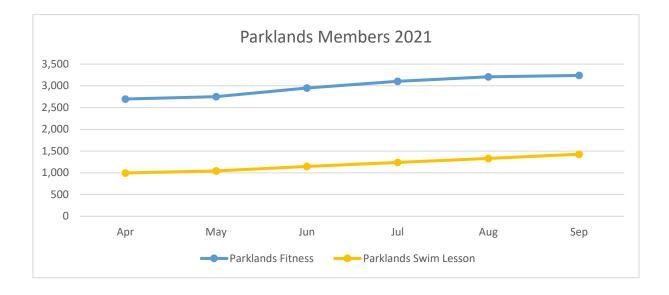
The service provider continues to see significant growth in our membership numbers post COVID lockdowns and the last quarter has been particularly pleasing as there had been little drop off in the momentum gained since April when the centres reopened.

Wigston has now recovered to the fitness member's level of the original lockdown in March 2020 and indeed is now at its highest level since August of 2019, which is a phenomenal achievement by the team, however Parklands still has a little way to go to return to pre pandemic levels. Swimming Lesson numbers have now returned to pre pandemic levels at both facilities which is pleasing to report that we are once again engaging with families in one of the most important life skills that we can facilitate to the community.



Wigston: Total Members: (Goal: Fitness 1455 Swim Lessons 1020)

Parklands: Total Members: (Goal: Fitness 3507 Swim Lessons 1454)



6.6 Anti-social behaviour

For the period of Q2 2021/22, the Council have recorded a total number of **27** anti-social behaviour (ASB) reports. **10** reports were documented in July, **7** in August and **10** in September. This is shown in Table 1.

Of the 27 ASB reports recorded, it is noticeable that "games in restricted/inappropriate areas" and "shouting and swearing" are the most common with **4** each. Reviewing the "shouting and swearing" reports, these are all in fact isolated neighbour issues reported across the Borough, and not in relation to any particular trend.

Of the 4 reports relating to "games in restricted/inappropriate areas", 3 are linked to drones being flown from Ellis Park, Oadby on Leicester Race days. Individuals have been travelling to the Borough with their drones in order to livestream each race, giving customers placing bets with them an advantage. The ASB Officer continues to to link in with residents who are reporting their concerns to offer updates and reassurance. This alongside with engaging with Leicester Racecourse and Leicestershire Police. To this date, 3 individuals who have been flying their drones have been served with a Community Protection Warning Notice (CPWN), 1 of which has progressed to being served a Community Protection Notice due to the reported detrimental effect it is causing to those living close by or using the area. A joint operation with Leicestershire Police's Drone Team and Beat Officers is currently being processed and will likely take place in December 2021. This, to establish if those flying their drones are committing any criminal offences.



Recorded ASB Reports Q2 2021/22

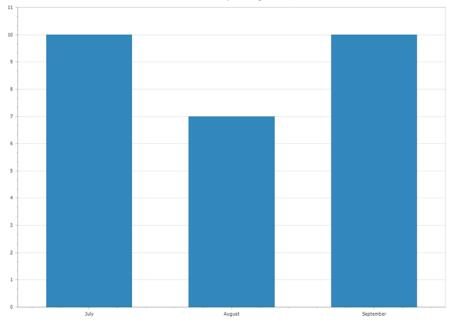
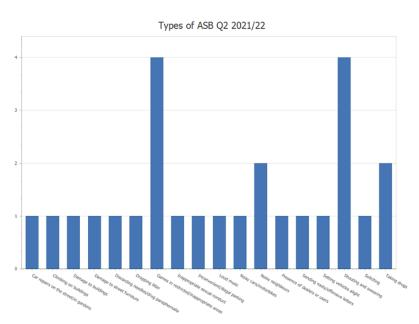


Table 2 contains a table detailing the different types of reports received.

Of the **18** disposals given in Q2, **9** have been advice to those perpetrators who have been identified, followed by **4** CPWN's being issued, 3 of course relate to drones. It was deemed that **3** perpetrators who had been identified, received no further action.



6.7 Exception Reporting – Law and Democracy

In order to highlight potential areas for improvement, this section details the targets that have been given a 'Red' or 'Amber' status for Customer Service and Transformation.

Reference	Measure/Activity	Target	Benchmark		Target Quarter	Responsible Staff	Corporate Objective	Sub-Objective	Service	September 2021 Commentary	September Forecast
BPE 24	To continue to develop the Community Hub to facilitate community wide engagement with our residents and businesses.	Community Hub strategy presented to the Coundi by September 2021	Local	Milestone	Q2	And rew Dingley	Building, Protecting and Empowering Communities	Naking our Communities feel safe, be safe and supported	Law and Democracy	A business case was presented but it was feit the it did not fully offer Community provision. It was declined with suggestions for further improvements.	AMBER
BPE 29	realise the opportunities and support that are available	Production of the Youth Engagement Strategy and Action Plan by September 2021	Local	Milestone	Q2	And rew Dingley	Building, Protecting and Empowering Communities	In forming, Including and Und erstanding our Communities	Law and Democracy	Mnor work on develop ment of YE strategy this month due to necessary focus on CSP priority work.	AMBER
BPE 30	To work in collaboration with community groups to in crease the volunteer base to support the work of the council and community.		Local	Annual	Q4	And rew Dingley	Building, Protecting and Empowering Communities	In forming, Including and Und erstanding our Communities	Law and Democracy	Small number of community groups are open. Eg: Allotment, scouts/brownies/Menphys.supporting members of the residents forums and disability forum to re-emerge	AMBER
BPE 18	plan for food businesses	Ensure 100% inspections to ensure compliance with food safety standards	National	Milestone	Quarterly	Jon Wells	Building, Protecting and Empowering Communities	Delivering High Quality and Healthy Lifestyles in Communities	Law and Democracy	Triage of all new food businesses completed (96/in total). Funding obtained from the FSA of £1793 to contribute towards this work. Support given to accelerate inspection programme pending the recruitment to the vacant EHO post. Actively publishing food hygiene rating scoresthrough so dia media	Amber
BPE 15	Improve Air Quality in the Borough	Installation of real time air quality monitoring equipment across the borough by December 2021	Local	Milestone		Tony Cawthorne	Building, Protecting and Empowering Communities	Delivering High Quality and Healthy Lifestyles in Communities	Law and Democracy	Delivery date for Smart meter November	Amber
BPE 16	Improve the Air Quality in the Borough	Post installation of air quality monitoring equipment develop a remedial action plan by March 2022	Local	Milestone		Tony Cawthorne	Building, Protecting and Empowering Communities	Delivering High Quality and Healthy Lifestyles in Communities	Law and Democracy	Awaiting installation of Monitoring Towers	Amber